

Known Issue (Embedding webchat widget in sharepoint)

Carousel navigation button too big

Issue: Agency CSS page may set the min-width: for submit buttons as 6 (Which is too large for chatbot carousel

| | | Ask Wally Powerd by GovTech | - | ~ ~ f | <pre></pre> | <pre>select, textarea { font-family:- Lato,BlinkMacSystemFont,-apple- system,Segoe UT,Helvetica Neue,Helvetica,Arial,sans-serif; }</pre> |
|-----|--------|---|----------------------------|-------------|---|---|
| | | am Water Wallyl Please type your tion below! | | | <pre></pre> | <pre>input[type=but corev15.css%3DTAG0:168 ton], input[type=reset], input[type=submit], button { min-width: 6em; den</pre> |
| | | Billing Click on the tabs below for more information on water billing matters. | Wat Clic info you | | | <pre>padding:> 7px 10px; border:> 1px solid ■ #ababab; background-color: ■ #fdfdfd; background-color: ■ #fdfdfd; margin-left: 10px; font-family: "Segoe</pre> |
| | < | General Enquiries on | > | N | | UT","Segoe",Tahoma,Helvetica,Arial serif; font-size: 11px; color: #444; } |
| lua | | Billing Matters Opening and Closing of Account Change of Account | | | <pre> <!-- end of VICA--></pre> | <pre>input, select, corev15.css_%3DTAG0:129 label, textarea, button, option { font-family: inherit; font-size: inherit; color: inherit; vertical-align: middle;</pre> |
| | Messag | e | _ 🕑 | | Ad div sc-htaDis iiihOG div sc-tilXH dctWxa div sc-felvhm pOHAX button sc-iaCOkK ieamcB | } |

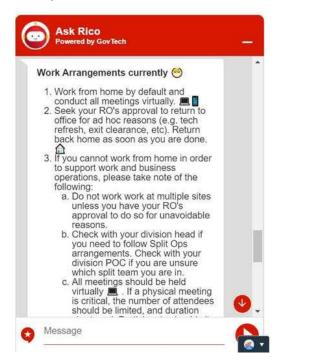
Carousel navigation button too big (Fix)

Workaround: Reduce the size of min-width in CSS level

| Ask Wally Powered by GovTech Hi, I am Water Wally! Please type your question below! | <pre></pre> | <pre>font-family:- Lato,BlinkMacSystemFont,-apple- system,Segoe UI,Helvetica Neue,Helvetica,Arial,sans-serif; } input[type=but corev15.css%3DTAG0:168 ton], input[type=reset], input[type=submit], button { min-width: 6em; } </pre> |
|--|--|--|
| Billing Click on the tabs below for more information on water billing matters. | <pre>Wat Clic info you</pre> | <pre>padding:> 7px 10px; border:> 1px solid ##ababab; background-color: ##fdfdfd; background-color: ##fdfdfd; margin-left: 10px; font-family: "Segoe UI", "Segoe", Tahoma, Helvetica, Arial serif; font-size: 11px; color: #444; } input, select, corev15.css%3DTAG0:129 label, textarea, button, option { font-family: inherit; font-size: inherit; color: inherit; vertical-align: middle;</pre> |

Bullet point type not appearing as intended

Expected: Vica Webchat



In Agency UAT page

| | COVID-19 Work Arrangements |
|--|--|
| | 03:37P |
| Work Arrangemer | nts currently 😁 |
| all meetings (Seek your office for ad i exit clearance soon as you a off you can to support wu please take n a. Do no unless yu do so for b. Check need to Check wu unsure w c. All me and dura should s | RO's approval to return to noc reasons (e.g. tech refresh, , etc). Return back home as |

Bullet point type not appearing as intended (Fix)

Issue : Agency UAT page may disable bullet list / style list type on a CSS level.

Workaround: Login to VICA Admin Console, edit intent, click on 'view' then source code, add in the highlighted line to enable decimal from response level

Example: *To enable decimal for 1,2,3 etc*

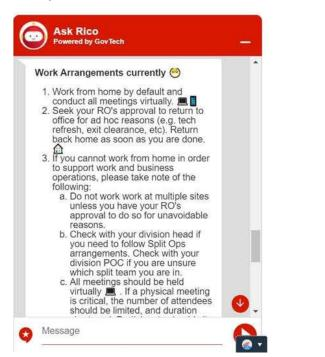
Please referred to below links for reference on both unordered list / ordered list information

https://www.w3schools.com/html/html_lists_unordered.asp

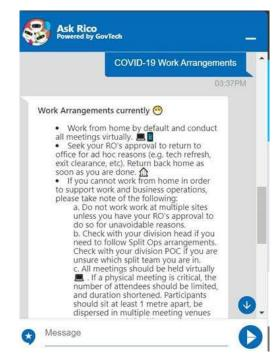
https://www.w3schools.com/html/html_lists_ordered.asp

Bullet point position difference

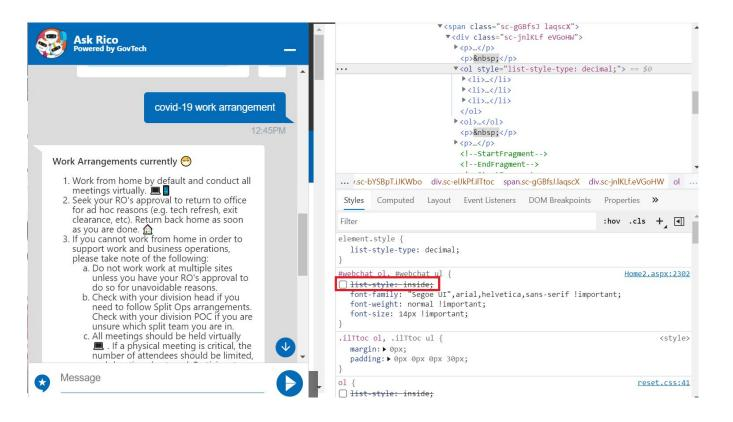
Expected: Vica Webchat



In Agency UAT page



Bullet point position difference (Fix)



Bullet point position difference (Fix)

Issue : Agency UAT page may set bullet list position on a CSS level. (Outside/Inside)

Workaround: Login to VICA Admin Console, edit intent, click on 'view' then source code, add in the highlighted line set inside/outside from response level

Example: list-style: outside *To place bullet list outside of response*

Carousel disappears upon clicking navigation button

Issue: Widget may be positioned inside <form method> tag in CSS level, this caused the left/right button to be recognised as 'submit form' function, causing the bot to refresh.

Workaround: Placing widget code outside of form tag, optimally before </body> tag